

# 2022-2023

# **FACTBOOK**

**FALL 2022** 

#### **Total Headcount**

598 323

#### **Total Student Semester Credit Hours**

6,012 2,512 1,988

### **Total Full Time Equivalent**

132.5 400.8 167.5

## Completion Rates





Graduation

Retention

46.0%

**60.9%** 

## Degrees Awarded



**Certificates of Proficiency** 

191

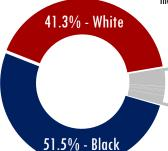
Technical Certificates

**Associate Degrees** 108

## **Race/Ethnicity**

## **Fall 2022 Student Profile**

Includes Secondary Centers (High School students)



3.7% - Hispanic 0.6% - Asian

0.2% - American Indian

1.0% - 2 or more races

1.7% - Unknown

#### Gender



**Female** 

63%

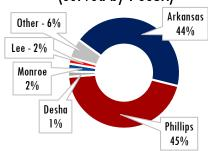
37%

#### Age Range

#### 50.0% 43.7% 40.0% 30.0% 19.4% 16.9% 20.0% 10.7% 5.3% 10.0% 0.0%

# **County of Residence**

(served by PCCUA)



#### **High School Students**

69.3% **DeWitt: 217/313**  33.6%

Helena: 201/598

48.0%

Stuttgart: 155/323



**Student to Faculty Ratio** 

# Phillips & Arkansas County - \$75/credit hr Out-of-District Resident - \$88/credit hr 8

**Required Fees\*** 

**\$28/credit hr + \$5** assessment + **\$10** (for 3+ hrs)

Non-Arkansas Resident - \$140/credit hr

\*Other fees may apply depending on program

## **EMPLOYEES**

Non-Faculty - 172 **Full Time Faculty - 54** 

Part Time Faculty - 30



## **Financial Aid**



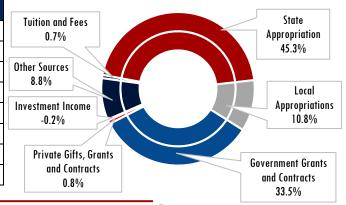
of non-high school students (450) received Pell Grants **73.6**%<sub>(\$2,164,179)</sub>

of non-high school students (579) received some form of aid

# **Appropriations** (2021-2022)

Source	Dollars	Percentage
Student Tuition & Fees	\$168,319	0.7%
State Appropriation	\$10,804,550	45.3%
Local Appropriations	\$2,582,689	10.8%
Government Grants and Contracts	\$7,988,756	33.5%
Private Gifts, Grants and Contracts	\$184,617	0.8%
Investment Income	\$-49,249	-0.2%
Other Sources	\$2,095,450	8.8%
Total	\$23,775,132	100.00%

# **Appropriations**



# **Expenditures**

# Expenditures (2021-2022)

	Other Expenses 18.1%	Instruction 38.0%
Instit	rutional Support 14.3%	
Stud	dent Services	
	Academic Support 8.6%	Public Service 5.1%

Weapons Possession Violations Referred for Disciplinary Action

**2021 Crime Statistics** 

Source	Dollars	Percentage
Instruction	\$7,323,250	38.0%
Public Service	\$984,869	5.1%
Academic Support	\$1,651,740	8.6%
Student Services	\$3,069,122	15.9%
Institutional Support	\$2,758,892	14.3%
Other Core Expenses	\$3,496,609	18.1%
Total	\$19,284,482	100.00%
On-Campus Non-Campus	Public	GRAND

0.0	70		mon campos		•
		Property	Property	Property	TOTAL
	Murder/Non-Negligent Manslaughter	0	0	0	<u>0</u>
	Negligent Manslaughter	0	0	0	<u> </u>
	Robbery	00	0	0	<u> </u>
	Aggravated Assault	1	0	0	<u> </u>
	Motor Vehicle Theft	0	0	0	0
	Arson	0	0	0	0
	BURGLARY (TOTAL)	0	0	0	0
2	Forcible Burglary	0	0	0	<u> </u>
₹	Non-Forcible Burglary	0	0	0	<u> </u>
Ξ	Attempted Burglary SEX OFFENSES, FORCIBLE (TOTAL)	0	0	0	<u> </u>
ē	SEX OFFENSES, FORCIBLE (TOTAL)	0	0	0	0
<b>Р</b>	Forcible Kape	0	0	0	0
$\equiv$	Forcible Sadamy	0	0	0	0
_	Sexual Assault w/ Object	0	0	0	0
_	Forcible Fondling	0	0	0	0
<u>ھ</u>	Domestic Violence	0	0	0	0
	Dating Violence Sexual Assault	0	0	0	0
60	Sexual Assault	0	0	0	0
_	Ctalkina .	0	0	0	0
	SEX OFFENSES, NON-FORCIBLE (TOTAL) Incest	0	0	0	0
Š	Incest	0	0	0	0
nes /	Statutory Rape  Domestic Violence  Dating Violence  Sexual Assault	0	0	0	0
	Domestic Violence	0	0	0	0
Ξ	Dating Violence	0	0	0	0
0	Sexual Assault	0	0	0	0
≝	Stalking	0	0	0	0
=	Stalking Liquor Law Arrests	0	0	0	0
9	<u>Liquor Law Violations Referred for Disciplinary Action</u>	0	0	0	0
	Drug Law Arrests	0	0	0	0
	Drug Law Violations Referred for Disciplinary Action	0	0	0	0
	Weapons Possession Arrests	0	0	0	0